GLISS MASTER-VINCENT VAN DUYSEN

Molteni & C

2-49

FINISHES

Finishes components		melamine structure	piqué melamine (XQ)	melamine front	matt lacquer colours	cartapaglia lacquered		woods	coloured glass/ etched coloured glass/ mirror	shiny alumi- nium/ black chrome	pewter colour/ bronze	Eco Skin	extraclear transparent glass/ transparent stopsol/ stopsol	-	net glass
linear module and corner module	base/lid														
	back panel												only linear		only linear
wooden central partition															
wooden external side panel															
extension profile															
central partition or side panel frame or glass	frame														
	glass												central only transparent		only side panel
START / TWIN door	9.000														
"A FILO" door															
"A FILO" glass door	profile														
	glass														
BLADE sliding door															
GRIP door															
DEEP door															
NICHE door								only vertical							
GLASS door	profile														
	glass														
SISTEMA 7 wood															
SISTEMA 7 glass	profile														
	glass														
SWING door															
WINDOW door	profile														
	glass														
SKIN door	profile														
	pannel														
internal fittings		melamine structure	piqué melamine (XQ)	structure pewter colour/ bronze profile	pewter colour/ bronze		transparent glass	colour/	saffiano :	silver	matt lacquer colours				1
shelf															
wooden drawer fronts H 126/190/382															
tray front (trouser holders/trinket trays)															
front for open drawers / pull-out trays															
glass drawer fronts/ glass shelf	profile														
	glass														
drawer internal															
dividing partitions - grid with shirt /sweater holders															
island drawer unit															
drawer unit															
			1	1		1									1

colours

Melamine structure YB white shantung YG grey shantung YM larix dark YA silver cembran WW white

Melamine front
KA cartapaglia anthracite
KB cartapaglia white
KS cartapaglia silica
WS graffiato silica
WB graffiato bronze
TR sills objects ZB silk chalk white ZS silk silica ZT silk dove grey

Cartapaglia lacquered SE Chalk white PE pearl DN dune PL platinum NE black AT anthracite SE mustard SI stilica DO dolomite grey AL clay MK moka CM caramel CZ light blue grey SA sand RU ruby RE rust PX pewter colour RX copper TO dove grey

Glossy lacquer BC chalk white PE pearl DN dune PL platinum NE black NE black
AT anthracite
SE mustard
SI silica
DO dolomite grey
AL clay
MK moka
CM caramel
CZ light blue grey
SA sand
RU ruby
RE rust
PX pewter colour
RX copper

PL platinum NE black NE black
AT anthracite
SE mustard
SI silica
DO dolomite grey
AL clay
MK moka
CM caramel
CZ light blue grey
SA sand
U ruby
RE rust
RU ruby
RE rust
TO dove grey RX copper TO dove grey

Coloured

glass BC chalk white PE pearl DN dune

Etched coloured glass BC chalk white PE pearl DN dune PL platinum
NE black
AT anthracite
SE mustard
SI silica
DO dolomite grey

DO dolomite grey AL clay MK moka CM caramel CZ light blue grey SA sand RU ruby RE rust PX pewher colour RX copper TO dove grey

Woods EU eucalyptus RG grey oak RF graphite oak Eco Skin grey mink hemp ivory dark brown

DATASHEET

REGISTERED DESIGN

1.2020

GLISS MASTER-

VINCENT VAN DUYSEN 2015

TECHNICAL INFORMATION

STRUCTURE

BASE

Wooden particleboard panel faced with melamine and adjustable feet in contact with the ground.

COVER, PARTITION AND BACK PANEL

Wooden particleboard panel faced with melamine. The partitions are provided with adjustable feet in contact with the ground.

FINE GRAIN BACK PANEL

Chipboard coated with cylinder etched coextruded sheet of ABS-PMMA, painted in specific Molteni finish.

BACK PANEL, LID, SIDE PANEL AND CENTRAL PARTITION (GLASS)

Frame perimeter in painted extruded aluminium with 4 mm tempered glass. Available in different finishes.

SIDE PANEL (MELAMINE)

Wooden particleboard panel faced with melamine. Adjustable feet in contact with the ground.

Molteni & C

3-49

SIDE PANEL (MATT OR GLOSSY LACQUERED IN THE COLOURS)

Wooden particleboard panel faced with melamine. Outside painted in the colours of the "Molteni Range". Adjustable feet in contact with the ground.

SIDE PANEL (WOOD)

Wooden particleboard panel with inner melamine facing and outer facing with sliced Oak (Quercus) or Eucalyptus (Eucalyptus globulus). Adjustable feet in contact with the ground.

CENTRAL FRAME PARTITION

Frame perimeter in painted extruded aluminium.

COVERING PROFILES AND RUNNERS

Extruded aluminium covered with melamine facing or painted, with dust-proof seals.

Anodised extruded aluminium, lacquered in the "Molteni Range" colours or faced with sliced Oak or Eucalyptus.

DOORS

MELAMINE (START - TWIN - "A FILO" - BLADE - GRIP - DEEP)
Wooden particleboard panel faced with melamine. Cushioned hinges and sliding system. Handles in various materials and finishes.

MATT OR GLOSSY LACQUERED IN THE COLOURS (START - "A FILO" - BLADE - GRIP - DEEP - NICHE - SWING)
Wooden particleboard panel faced with melamine, painted in the colours of the "Molteni Range". Cushioned hinges and sliding system.
Handles in various materials and finishes. For the SWING model, the panel is trimmed using a painted aluminium extrusion.

WOOD (START - TWIN - "A FILO" - BLADE - GRIP - DEEP - NICHE)

Wooden particleboard panel faced with sliced Oak or Eucalyptus. Handles in various materials and finishes.

Wooden particleboard panel faced with melamine, with a 5-mm-thick glass panel or mirror applied, painted in the colours of the "Molteni Range". Outer frame profile of anodised extruded aluminium. Cushioned hinges.

GLASS SLIDING DOOR ("A FILO")

Frame in anodised extruded aluminium with mounted mirror or 5 mm glass, painted in "Molteni Range" colours.

Sliding system with shock absorbers.

GLASS / SISTEMA 7 glass DOORS
Extruded aluminium frame with 4mm thick glass, available in various finishes. Hinges with 180° opening, for hinged doors.
Patented folding mechanism for SISTEMA 7.

Frame in painted extruded aluminium with 5 mm glass available in different finishes. Recessed soft close hinges.

Frame in painted extruded aluminium with honeycomb panel inserted and covered in eco-leather. Recessed soft close hinges.

SISTEMA 7 wood DOORS Honeycomb panel painted in "Molteni Range" colours or covered with Oak or Eucalyptus wood veneer.

Handle in painted extruded aluminium. Hinges with 180° opening for hinged doors Patented folding mechanism.

DATASHEET

REGISTERED DESIGN

1.2020

Dimensions in millimeters and inches. The right to discontinue and make changes is reserved. This information is based on the latest product information available at the time of printing.

GLISS MASTER-

VINCENT VAN DUYSEN

Molteni & C

4-

49

TECHNICAL INFORMATION

INTERNAL FITTINGS

PULL-OUT SHIRT HOLDER

Painted parts made using a phenolic laminated panel. Front tray made of woodchip board faced with melamine. Bottom clad in eco-leather

DRAWER UNIT STRUCTURE FOR FRAME SIDES Chipboard panel with melamine facing, painted in specific Molteni finish.

INNER SHELVES, DRAWER OR TRAY FRONT, MOVABLE TRAYS SET AND GRID WITH SHIRT AND SWEATER HOLDERS Wooden particleboard panel faced with melamine.

INNER SHELVES WITH FRONT PROFILE

Chipboard panel covered with melamine facing, front profile in painted extruded aluminium.

INNER SHELVES IN ECO SKIN

Chipboard panel covered with melamine facing, front profile in painted extruded aluminium and upper covering in eco-leather.

CLOTHES RODS

Anodised aluminium rod. Tube support of chrome-plated plastic material.

GLASS FRONT PANEL AND GLASS SHELVES In painted or extruded aluminium. 4-mm-thick tempered glass.

FINE GRAIN FRONT
Chipboard panel covered with cylinder etched coextruded sheet of ABS-PMMA, painted in specific Molteni finish. Perimeter profile in painted extruded aluminium.

DRAWER AND TRAY INNER SIDES

Wooden particleboard panel faced with melamine.

DRAWER AND TRAY INNER BOTTOM

Wooden particleboard panel faced with melamine.

SHOE RACK AND TROUSER RACK PROFILES In anodised or painted aluminium extrusion.

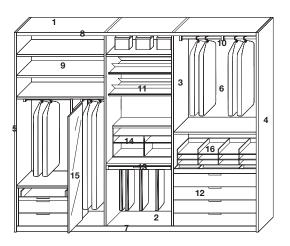
PULL-OUT MIRROR Metal frame with mirror 4 mm th.

HANDLES AND VARIOUS ACCESSORIES In various materials and finishes.

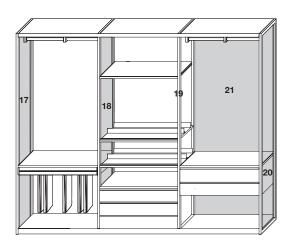
BASE, TOP AND SHELVES IN WOOD (ISLAND WITH GLASS DOORS) Chipboard panel covered with wood veneer in Eucalyptus or Oak

IONISER

See technical sheet enclosed with the product.



- 1 Top
- 2 Base
- 3 Partition
- 4 Side
- 5 Extension profile
- 6 Back
- 7 Covering profile or bottom runner
- 8 Covering profile or top runner
- 9 Shelf th. 30
- 10 Clothes rails
- 11 Shoe rack shelf
- 12 Drawers
- 13 Trouser holder trinket trays
- 14 Grid with shirt and sweater holders
- 15 Pull-out mirror
- 16 Pull-out shirt holder



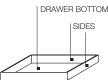
- 17 Side glass panel
- 18 Central glass partition
- 19 Central frame partition
- 20 Drawer unit structure
- 21 Glass back panel

DATASHEET

REGISTERED DESIGN

1.2020





Dimensions in millimeters and inches. The right to discontinue and make changes is reserved. This information is based on the latest product information available at the time of printing.

Molteni & C

Monemac						SS
FINISHES MOLTENI&C RANGE	MATT LACQUER	GLOSSY LACQUER	COLOURED GLASS	ETCHED COLOURED GLASS	CARTAPAGLIA LACQUERED only Gliss Master	STOPSOL GLASS TRANSPARENT STOPSOL GLASS
CHALK WHITE	•	•	•	•	•	
PEARL	•	•	•	•	•	
SILICA	•	•	•	•	•	
SAND	•	•	•	•	•	
DOVE GREY	•	•	•	•	•	
PLATINUM	•	•	•	•	•	
DUNE	•	•	•	•	•	
CLAY	•	•	•	•	•	
DOLOMITE GREY	•	•	•	•	•	
COPPER	•	•	•	•	•	
RUST	•	•	•	•	•	
RUBY	•	•	•	•	•	
CARAMEL	•	•	•	•	•	
МОКА	•	•	•	•	•	
MUSTARD	•	•	•	•	•	
LIGHT BLUE GREY	•	•	•	•	•	
PEWTER COLOUR	•	•	•	•	•	
ANTHRACITE	•	•	•	•	•	
BLACK	•	•	•	•	•	
STOPSOL						•
LESSLESS RED only matt lacquer	•					

Molteni & C

FINISHES MOLTENI&C RANGE

IX.2018

WOODS MARBLES METAL PARTS WHITE CARRARA BLACK CHROME EUCALYPTUS AMERICAN WALNUT RED LAGUNA GRAPHITE OAK EMPERADOR DARK PEWTER COLOUR GREY OAK BLACK MARQUINA COPPER BRONZE BLACK OAK WALNUT SAHARA NOIR DOOR FRAME, TRACK COVERING PROFILES CALACATTA GOLD ASH WOOD IN NATURAL COLOUR **BROWN ALUMINIUM** ASH WOOD STAINED BLACK

The finishes shown are indicative and refer to the entire production range. We recommend that you consult the "Colour Range" samples which shown the complete range of finishes, including those not shown here. Molteni&C reserves the right to modify the range without warning.

Molteni & C

FINISHES MOLTENI&C RANGE

MELAMINE STRUCTURE GLISS MASTER MELAMINE FRONT ECO SKIN GLISS MASTER CARTAPAGLIA WHITE WHITE SHANTUNG **IVORY** HEMP GREY SHANTUNG CARTAPAGLIA ANTHRACITE CARTAPAGLIA SILICA MELAMINE STRUCTURE GLISS MASTER, MASTER DRESSING, GLISS WALK-IN GRAFFIATO SILICA DARK BROWN SILVER CEMBRAN GREY GRAFFIATO BRONZE LARIX DARK SILK DOVE GREY MELAMINE STRUCTURE FINE GRAIN GLISS MASTER, MASTER DRESSING SILK SILICA FINE GRAIN WHITE SILK CHALK WHITE